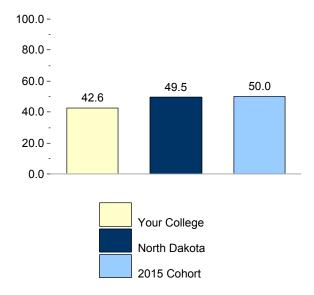
Comparison Group: North Dakota University System in the 2015 Cohort*

[Weighted]

	Your College	North I	Dakota	2015 (Cohort
Benchmark	Score	Score	Difference	Score	Difference
Active and Collaborative Learning	42.6	49.5	-6.9	50.0	-7.4
Student Effort	38.2	44.4	-6.2	50.0	-11.8
Academic Challenge	41.1	46.5	-5.4	50.0	-8.9
Student-Faculty Interaction	46.0	53.2	-7.2	50.0	-4.0
Support for Learners	48.0	48.5	-0.5	50.0	-2.0

 $[\]ensuremath{^{\star}}$ The comparison group and cohort columns on this page INCLUDE your college.

[Weighted] Active and Collaborative Learning (ACTCOLL)



^{*} The comparison group and cohort bars on this page INCLUDE your college.

Comparison Group: North Dakota University System in the 2015 Cohort*

[Weighted]

Active and Collaborative Learning (ACTCOLL)

		Your College	North I	Dakota	2015 C	ohort
Item	Variable	Mean	Mean	Effect Size**	Mean	Effect Size**
Item 4: In your experiences at this college during the current school year, about	how often have yo	u done each o	f the following	?		
1 = Never, 2 = Sometimes, 3 = Often, 4 = Very often						
4a. Asked questions in class or contributed to class discussions [ACTCOLL]	CLQUEST	2.78	2.90		2.92	
4b. Made a class presentation [ACTCOLL]	CLPRESEN	1.84	2.17	-0.38**	2.16	-0.34**
4f. Worked with other students on projects during class [ACTCOLL]	CLASSGRP	2.35	2.56	-0.25**	2.55	-0.22**
4g. Worked with classmates outside of class to prepare class assignments [ACTCOLL]	OCCGRP	1.99	2.07		1.95	
4h. Tutored or taught other students (paid or voluntary) [ACTCOLL]	TUTOR	1.35	1.43		1.39	
4i. Participated in a community-based project as a part of a regular course [ACTCOLL]	COMMPROJ	1.35	1.46		1.35	
4r. Discussed ideas from your readings or classes with others outside of class (students, family members, co-workers, etc.) [ACTCOLL]	OOCIDEAS	2.17	2.43	-0.29**	2.54	-0.38**

^{*} The comparison group and cohort columns on this page EXCLUDE your college.

^{**} T-test: 2-tailed

${\it Community \ College \ Survey \ of \ Student \ Engagement - Lake \ Region \ State \ College \ (2015 \ Administration)}$

2015 Benchmark Frequency Distributions - Main Survey

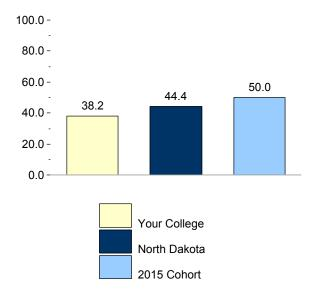
Comparison Group: North Dakota University System in the 2015 Cohort*

[Weighted] Active and Collaborative Learning (ACTCOLL)

			Your C	ollege	North I	Dakota	2015 C	ohort
Item	Variable	Responses	Count	Percent	Count	Percent	Count	Percent
Item 4: In your experiences at this college dur	ing the current	school year, about how often have you done ea	ch of the fol	lowing?				
4a. Asked questions in class or contributed	CLQUEST	Never	5	1.8	25	1.7	11,739	2.7
to class discussions [ACTCOLL]		Sometimes	106	37.6	458	32.3	141,694	32.1
		Often	114	40.7	575	40.5	155,776	35.3
		Very often	56	19.8	362	25.5	132,034	29.9
		Total	281	100.0	1,420	100.0	441,244	100.0
4b. Made a class presentation [ACTCOLL]	CLPRESEN	Never	129	45.9	324	22.9	117,284	26.7
		Sometimes	86	30.6	629	44.5	179,102	40.7
		Often	47	16.9	355	25.1	99,691	22.7
		Very often	18	6.6	107	7.6	43,572	9.9
		Total	280	100.0	1,415	100.0	439,649	100.0
4f. Worked with other students on projects during class [ACTCOLL]	CLASSGRP	Never	57	20.6	124	8.8	51,857	11.9
during class [NOTOOLL]		Sometimes	102	36.9	574	40.6	165,527	37.9
		Often	81	29.3	516	36.4	147,647	33.8
		Very often	36	13.1	201	14.2	71,704	16.4
		Total	276	100.0	1,416	100.0	436,735	100.0
4g. Worked with classmates outside of class to prepare class assignments [ACTCOLL]	OCCGRP	Never	97	35.0	462	32.7	163,948	37.4
to propose state energy services (see see english		Sometimes	101	36.6	512	36.2	165,483	37.8
		Often	62	22.5	311	22.0	75,041	17.1
		Very often	16	5.9	129	9.1	33,499	7.6
		Total	276	100.0	1,414	100.0	437,971	100.0
4h. Tutored or taught other students (paid or voluntary) [ACTCOLL]	TUTOR	Never	202	73.4	996	70.4	317,409	72.3
,		Sometimes	53	19.1	271	19.1	84,258	19.2
		Often	19	6.9	99	7.0	24,393	5.6
		Very often	2	0.6	48	3.4	12,851	2.9
		Total	275	100.0	1,414	100.0	438,911	100.0
4i. Participated in a community-based project as a part of a regular course [ACTCOLL]	COMMPROJ	Never	191	70.3	928	65.6	328,140	75.1
		Sometimes	71	26.2	353	24.9	75,428	17.3
		Often	6	2.3	109	7.7	23,060	5.3
		Very often	3	1.3	25	1.8	10,477	2.4
		Total	272	100.0	1,414	100.0	437,105	100.0
4r. Discussed ideas from your readings or classes with others outside of class	OOCIDEAS	Never	71	25.5	189	13.4	60,937	13.9
(students, family members, co-workers, etc.) [ACTCOLL]		Sometimes	110	39.7	615	43.6	164,282	37.5
		Often	74	26.6	414	29.3	128,012	29.2
		Very often	23	8.2	193	13.7	85,295	19.5
		Total	276	100.0	1,412	100.0	438,527	100.0

^{*} The comparison group and cohort columns on this page EXCLUDE your college.

[Weighted] Student Effort (STUEFF)



^{*} The comparison group and cohort bars on this page INCLUDE your college.

Comparison Group: North Dakota University System in the 2015 Cohort*

[Weighted] Student Effort (STUEFF)

		Your College	North I	Dakota	2015 C	ohort
Item	Variable	Mean	Mean	Effect Size**	Mean	Effect Size**
Item 4: In your experiences at this college during the current school year, about	now often have yo	u done each o	f the following	?		
1 = Never, 2 = Sometimes, 3 = Often, 4 = Very often						
4c. Prepared two or more drafts of a paper or assignment before turning it in [STUEFF]	REWROPAP	1.88	2.45	-0.57**	2.52	-0.63**
4d. Worked on a paper or project that required integrating ideas or information from various sources [STUEFF]	INTEGRAT	2.31	2.78	-0.52**	2.83	-0.56**
4e. Came to class without completing readings or assignments [STUEFF]	CLUNPREP	1.73	1.89		1.83	
Item 6: During the current school year, about how much reading and writing have	e you done at this	college?				
1 = None, 2 = Between 1 and 4, 3 = Between 5 and 10, 4 = Between 11 and 20,	5 = More than 20					
6b. Number of books read on your own (not assigned) for personal enjoyment or academic enrichment [STUEFF]	READOWN	1.89	1.89		2.04	
Item 10: About how many hours do you spend in a typical 7-day week doing each	n of the following?					
0 = None, 1 = 1-5 hours, 2 = 6-10 hours, 3 = 11-20 hours, 4 = 21-30 hours, 5 = 1	More than 30 hour	s				
10a. Preparing for class (studying, reading, writing, rehearsing, doing homework, or other activites related to your program) [STUEFF]	ACADPR01	2.06	1.91		2.00	
Item 13.1: How often do you use the following services at this college?						
1 = Rarely/Never, 2 = Sometimes, 3 = Often (Don't know/N.A. category not inclu	ded in means cald	culations)				
13.1d. Peer or other tutoring [STUEFF]	USETUTOR	1.57	1.49		1.53	
13.1e. Skill labs (writing, math, etc.) [STUEFF]	USELAB	1.64	1.73		1.75	
13.1h. Computer lab [STUEFF]	USECOMLB	1.85	1.92		2.06	-0.26**

^{*} The comparison group and cohort columns on this page EXCLUDE your college.

^{**} T-test: 2-tailed

Comparison Group: North Dakota University System in the 2015 Cohort*

[Weighted] Student Effort (STUEFF)

			Your C	ollege	North I	Dakota	2015 (ohort
Item	Variable	Responses	Count	Percent	Count	Percent	Count	Percent
Item 4: In your experiences at this college du	ring the current	school year, about how often have you done ea	ch of the fol	llowing?				
4c. Prepared two or more drafts of a paper	REWROPAP	Never	136	48.3	305	21.6	86,541	19.8
or assignment before turning it in [STUEFF]		Sometimes	60	21.2	408	28.9	127,824	29.2
		Often	70	25.0	454	32.1	131,231	30.0
		Very often	15	5.5	246	17.4	92,251	21.1
		Total	281	100.0	1,412	100.0	437,848	100.0
4d. Worked on a paper or project that required integrating ideas or information	INTEGRAT	Never	73	26.4	129	9.2	41,281	9.4
from various sources [STUEFF]		Sometimes	79	28.7	373	26.5	112,254	25.6
		Often	91	33.1	588	41.7	163,944	37.4
		Very often	33	11.9	319	22.7	120,772	27.6
		Total	275	100.0	1,410	100.0	438,250	100.0
4e. Came to class without completing readings or assignments [STUEFF]	CLUNPREP	Never	96	34.9	455	32.2	149,913	34.3
readings of assignments [OTOLIT]		Sometimes	158	57.5	724	51.2	229,802	52.5
		Often	19	6.9	164	11.6	41,154	9.4
		Very often	2	0.7	71	5.0	16,549	3.8
		Total	275	100.0	1,414	100.0	437,418	100.0
Item 6: During the current school year, about	how much read	ling and writing have you done at this college?						
6b. Number of books read on your own (not	READOWN	None	129	46.8	533	38.0	137,893	31.7
assigned) for personal enjoyment or academic enrichment [STUEFF]		1 to 4	90	32.6	631	45.1	199,388	45.9
		5 to 10	30	11.0	133	9.5	56,934	13.1
		11 to 20	11	4.1	63	4.5	20,828	4.8
		More than 20	15	5.4	41	2.9	19,496	4.5
		Total	275	100.0	1,400	100.0	434,539	100.0
Item 10: About how many hours do you spen	d in a typical 7-c	lay week doing each of the following?						
10a. Preparing for class (studying, reading,	ACADPR01	None	6	2.0	26	1.8	6,699	1.5
writing, rehearsing, doing homework, or other activites related to your program)		1-5 hours	97	35.2	587	42.0	171,380	39.5
[STUEFF]		6-10 hours	87	31.5	439	31.4	130,430	30.1
		11-20 hours	58	21.0	226	16.1	79,759	18.4
		21-30 hours	18	6.7	78	5.6	29,082	6.7
		More than 30 hours	10	3.6	43	3.1	16,119	3.7
		Total	275	100.0	1,398	100.0	433,469	100.0
Item 13.1: How often do you use the following	services at this	s college?						
13.1d. Peer or other tutoring [STUEFF]	USETUTOR	Don't know/N.A.	86	33.5	318	23.3	97,315	23.1
		Rarely/Never	87	33.9	655	48.0	193,867	46.0
		Sometimes	70	27.0	272	19.9	89,851	21.3
		Often	14	5.6	120	8.8	40,308	9.6
		Total	258	100.0	1,365	100.0	421,341	100.0

^{*} The comparison group and cohort columns on this page EXCLUDE your college.

Community College Survey of Student Engagement - Lake Region State College (2015 Administration)

2015 Benchmark Frequency Distributions - Main Survey

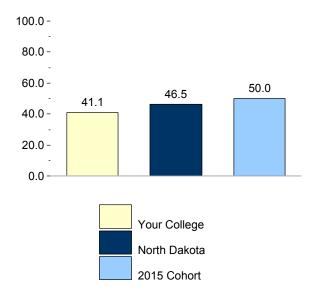
Comparison Group: North Dakota University System in the 2015 Cohort*

[Weighted] Student Effort (STUEFF)

			Your C	ollege	North	Dakota	2015 (ohort
Item	Variable	Responses	Count	Percent	Count	Percent	Count	Percent
Item 13.1: How often do you use the following	services at this	college?						
13.1e. Skill labs (writing, math, etc.)	USELAB	Don't know/N.A.	82	31.9	266	19.5	86,265	20.5
[STUEFF]		Rarely/Never	81	31.2	510	37.6	155,542	37.0
		Sometimes	77	30.0	371	27.3	105,092	25.0
		Often	18	6.9	212	15.6	73,491	17.5
		Total	258	100.0	1,359	100.0	420,390	100.0
13.1h. Computer lab [STUEFF]	USECOMLB	Don't know/N.A.	73	28.3	177	12.9	52,934	12.6
		Rarely/Never	75	29.0	434	31.7	108,619	25.8
		Sometimes	63	24.4	418	30.6	130,164	30.9
		Often	47	18.3	339	24.8	129,470	30.7
		Total	258	100.0	1,368	100.0	421,187	100.0

^{*} The comparison group and cohort columns on this page EXCLUDE your college.

[Weighted] Academic Challenge (ACCHALL)



^{*} The comparison group and cohort bars on this page INCLUDE your college.

Comparison Group: North Dakota University System in the 2015 Cohort*

[Weighted] Academic Challenge (ACCHALL)

		Your College	North	Dakota	2015 C	ohort
ltem	Variable	Mean	Mean	Effect Size**	Mean	Effect Size**
Item 4: In your experiences at this college during the current school year, about	how often have yo	u done each o	f the following	?		
1 = Never, 2 = Sometimes, 3 = Often, 4 = Very often						
4p. Worked harder than you thought you could to meet an instructor's standards or expectations [ACCHALL]	WORKHARD	2.34	2.54	-0.25**	2.64	-0.34**
Item 5: During the current school year, how much has your coursework at this of	ollege emphasized	d the following	mental activit	ies?		
1 = Very little, 2 = Some, 3 = Quite a bit, 4 = Very much						
5b. Analyzing the basic elements of an idea, experience, or theory [ACCHALL]	ANALYZE	2.75	2.83		2.93	-0.21**
5c. Synthesizing and organizing ideas, information, or experiences in new ways [ACCHALL]	SYNTHESZ	2.57	2.71		2.80	-0.26**
5d. Making judgments about the value or soundness of information, arguments, or methods [ACCHALL]	EVALUATE	2.48	2.58		2.64	
5e. Applying theories or concepts to practical problems or in new situations [ACCHALL]	APPLYING	2.68	2.72		2.74	
5f. Using information you have read or heard to perform a new skill [ACCHALL]	PERFORM	2.80	2.88		2.87	
Item 6: During the current school year, about how much reading and writing have	e you done at this	college?				
1 = None, 2 = Between 1 and 4, 3 = Between 5 and 10, 4 = Between 11 and 20,	5 = More than 20					
6a. Number of assigned textbooks, manuals, books, or book-length packs of course readings [ACCHALL]	READASGN	2.67	2.89	-0.22**	2.89	-0.21**
6c. Number of written papers or reports of any length [ACCHALL]	WRITEANY	2.41	3.01	-0.53**	2.88	-0.42**
Item 7						
1 = Extremely easy 7 = Extremely challenging						
7. Mark the response that best represents the extent to which your examinations during the current school year have challenged you to do your best work at this college [ACCHALL]	EXAMS	4.86	4.85		4.96	
Item 9: How much does this college emphasize each of the following?						
1 = Very little, 2 = Some, 3 = Quite a bit, 4 = Very much						
9a. Encouraging you to spend significant amounts of time studying [ACCHALL]	ENVSCHOL	2.81	2.88		3.05	-0.29**

^{*} The comparison group and cohort columns on this page EXCLUDE your college.

^{**} T-test: 2-tailed

Comparison Group: North Dakota University System in the 2015 Cohort*

[Weighted] Academic Challenge (ACCHALL)

			Your C	ollege	North	Dakota	2015 (Cohort
Item	Variable	Responses	Count	Percent	Count	Percent	Count	Percent
Item 4: In your experiences at this college du	ing the current	school year, about how often have you done ea	ch of the fol	llowing?				
4p. Worked harder than you thought you	WORKHARD	Never	43	15.7	112	8.0	40,697	9.3
could to meet an instructor's standards or expectations [ACCHALL]		Sometimes	122	44.2	605	43.2	158,248	36.2
		Often	85	30.6	494	35.2	157,523	36.0
		Very often	26	9.4	191	13.6	80,957	18.5
		Total	276	100.0	1,402	100.0	437,425	100.0
Item 5: During the current school year, how n	nuch has your c	oursework at this college emphasized the follo	wing mental	activities?				
5b. Analyzing the basic elements of an idea,	ANALYZE	Very little	28	10.2	64	4.5	18,960	4.3
experience, or theory [ACCHALL]		Some	78	28.3	423	29.9	112,119	25.6
		Quite a bit	104	37.7	614	43.4	188,090	42.9
		Very much	66	23.9	314	22.2	119,121	27.2
		Total	276	100.0	1,415	100.0	438,289	100.0
5c. Synthesizing and organizing ideas, information, or experiences in new ways	SYNTHESZ	Very little	34	12.3	65	4.6	28,604	6.6
[ACCHALL]		Some	105	37.9	527	37.2	133,264	30.5
		Quite a bit	84	30.3	578	40.8	169,974	38.9
		Very much	54	19.6	245	17.3	104,612	24.0
		Total	276	100.0	1,416	100.0	436,454	100.0
5d. Making judgments about the value or soundness of information, arguments, or	EVALUATE	Very little	44	16.0	139	9.8	50,889	11.6
methods [ACCHALL]		Some	98	35.6	527	37.2	146,011	33.4
		Quite a bit	91	33.1	542	38.3	151,318	34.6
		Very much	42	15.3	208	14.7	88,783	20.3
		Total	276	100.0	1,417	100.0	437,001	100.0
5e. Applying theories or concepts to practical problems or in new situations [ACCHALL]	APPLYING	Very little	31	11.2	81	5.8	40,032	9.1
problems of in flew situations [ACCHALL]		Some	84	30.6	496	35.3	136,972	31.3
		Quite a bit	103	37.3	569	40.5	157,587	36.0
		Very much	58	20.9	258	18.4	103,121	23.6
		Total	276	100.0	1,404	100.0	437,712	100.0
5f. Using information you have read or heard to perform a new skill [ACCHALL]	PERFORM	Very little	29	10.4	81	5.7	34,018	7.7
to perioriii a riew skiii [ACCLIALL]		Some	65	23.5	371	26.2	118,291	26.9
		Quite a bit	117	42.2	594	42.0	159,467	36.3
		Very much	66	23.9	369	26.1	127,499	29.0
		Total	276	100.0	1,416	100.0	439,275	100.0

^{*} The comparison group and cohort columns on this page EXCLUDE your college.

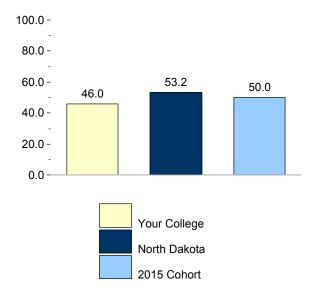
Comparison Group: North Dakota University System in the 2015 Cohort*

[Weighted]
Academic Challenge (ACCHALL)

			Your C	ollege	North I	Dakota	2015 (ohort
Item	Variable	Responses	Count	Percent	Count	Percent	Count	Percent
Item 6: During the current school year, about	how much read	ling and writing have you done at this college?						
6a. Number of assigned textbooks, manuals,	READASGN	None	22	8.2	37	2.7	13,531	3.1
books, or book-length packs of course readings [ACCHALL]		1 to 4	119	44.0	540	38.7	180,170	41.4
		5 to 10	77	28.3	490	35.1	129,515	29.8
		11 to 20	32	11.7	194	13.9	62,420	14.4
		More than 20	21	7.8	134	9.6	49,035	11.3
		Total	271	100.0	1,396	100.0	434,671	100.0
6c. Number of written papers or reports of any length [ACCHALL]	WRITEANY	None	69	25.1	106	7.6	40,087	9.2
any length [ACCHALL]		1 to 4	94	34.3	391	27.9	134,423	31.0
		5 to 10	59	21.6	441	31.5	138,715	31.9
		11 to 20	34	12.2	301	21.5	78,127	18.0
		More than 20	19	6.8	160	11.4	42,865	9.9
		Total	275	100.0	1,399	100.0	434,218	100.0
Item 7								
7. Mark the response that best represents the extent to which your examinations during	EXAMS	(1) Extremely easy	1	0.2	17	1.3	4,140	1.0
the current school year have challenged you to do your best work at this college		(2)	2	0.6	33	2.4	8,323	2.0
[ACCHALL]		(3)	13	5.2	92	6.8	25,035	6.0
		(4)	77	29.6	349	25.7	103,182	24.7
		(5)	114	43.9	461	34.0	142,750	34.1
		(6)	32	12.5	322	23.7	93,303	22.3
		(7) Extremely challenging	20	7.9	84	6.2	41,818	10.0
		Total	259	100.0	1,358	100.0	418,550	100.0
Item 9: How much does this college emphasi	ze each of the f	ollowing?						
9a. Encouraging you to spend significant	ENVSCHOL	Very little	20	7.1	45	3.2	16,654	3.8
amounts of time studying [ACCHALL]		Some	71	25.9	398	28.4	90,489	20.8
		Quite a bit	125	45.5	632	45.2	181,037	41.7
		Very much	59	21.5	324	23.2	146,163	33.7
		Total	275	100.0	1,400	100.0	434,343	100.0

^{*} The comparison group and cohort columns on this page EXCLUDE your college.

[Weighted] Student-Faculty Interaction (STUFAC)



^{*} The comparison group and cohort bars on this page INCLUDE your college.

Comparison Group: North Dakota University System in the 2015 Cohort*

[Weighted]

Student-Faculty Interaction (STUFAC)

		Your College	North I	Dakota	2015 C	ohort
Item	Variable	Mean	Mean	Effect Size**	Mean	Effect Size**
Item 4: In your experiences at this college during the current school year, about h	now often have yo	u done each o	f the following?	?		
1 = Never, 2 = Sometimes, 3 = Often, 4 = Very often						
4k. Used e-mail to communicate with an instructor [STUFAC]	EMAIL	2.75	3.06	-0.34**	2.92	
4l. Discussed grades or assignments with an instructor [STUFAC]	FACGRADE	2.53	2.69		2.63	
4m. Talked about career plans with an instructor or advisor [STUFAC]	FACPLANS	1.89	2.30	-0.44**	2.15	-0.28**
4n. Discussed ideas from your readings or classes with instructors outside of class [STUFAC]	FACIDEAS	1.77	1.92		1.80	
4o. Received prompt feedback (written or oral) from instructors on your performance [STUFAC]	FACFEED	2.62	2.63		2.74	
4q. Worked with instructors on activities other than coursework [STUFAC]	FACOTH	1.61	1.67		1.48	

^{*} The comparison group and cohort columns on this page EXCLUDE your college.

^{**} T-test: 2-tailed

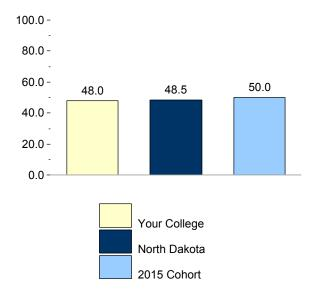
Comparison Group: North Dakota University System in the 2015 Cohort*

[Weighted] Student-Faculty Interaction (STUFAC)

			Your C	ollege	North I	Dakota	2015 C	ohort
ltem	Variable	Responses	Count	Percent	Count	Percent	Count	Percent
Item 4: In your experiences at this college du	ring the current	school year, about how often have you done ea	ch of the fol	lowing?				
4k. Used e-mail to communicate with an	EMAIL	Never	27	10.0	87	6.1	28,073	6.4
instructor [STUFAC]		Sometimes	75	27.3	290	20.5	124,027	28.4
		Often	111	40.4	484	34.3	140,470	32.1
		Very often	62	22.4	551	39.1	144,791	33.1
		Total	276	100.0	1,412	100.0	437,361	100.0
4l. Discussed grades or assignments with an instructor [STUFAC]	FACGRADE	Never	22	8.0	85	6.0	37,606	8.6
institution [STOLAC]		Sometimes	122	44.8	556	39.3	175,239	40.0
		Often	90	33.2	493	34.8	137,065	31.3
		Very often	38	14.0	281	19.9	88,116	20.1
		Total	272	100.0	1,414	100.0	438,026	100.0
4m. Talked about career plans with an instructor or advisor [STUFAC]	FACPLANS	Never	112	40.5	277	19.5	114,498	26.2
instructor or advisor [3101 AC]		Sometimes	103	37.1	619	43.7	189,217	43.3
		Often	41	14.9	343	24.2	87,143	19.9
		Very often	21	7.5	177	12.5	46,375	10.6
		Total	276	100.0	1,416	100.0	437,233	100.0
4n. Discussed ideas from your readings or classes with instructors outside of class	FACIDEAS	Never	123	45.2	492	34.8	192,672	44.1
[STUFAC]		Sometimes	101	37.1	628	44.5	161,819	37.1
		Often	35	12.9	207	14.7	56,659	13.0
		Very often	13	4.9	85	6.0	25,260	5.8
		Total	272	100.0	1,413	100.0	436,409	100.0
4o. Received prompt feedback (written or oral) from instructors on your performance	FACFEED	Never	24	9.0	93	6.5	30,958	7.1
[STUFAC]		Sometimes	90	33.2	536	37.8	142,599	32.6
		Often	121	44.5	587	41.4	170,960	39.1
		Very often	36	13.3	202	14.2	92,816	21.2
		Total	272	100.0	1,417	100.0	437,333	100.0
4q. Worked with instructors on activities other than coursework [STUFAC]	FACOTH	Never	161	58.6	757	54.2	288,170	66.5
zazz zam osmosnom (o rom no)		Sometimes	68	24.8	407	29.1	96,566	22.3
		Often	38	13.9	179	12.8	34,566	8.0
		Very often	7	2.7	56	4.0	14,322	3.3
		Total	274	100.0	1,398	100.0	433,624	100.0

^{*} The comparison group and cohort columns on this page EXCLUDE your college.

[Weighted] Support for Learners (SUPPORT)



^{*} The comparison group and cohort bars on this page INCLUDE your college.

Comparison Group: North Dakota University System in the 2015 Cohort*

[Weighted]

Support for Learners (SUPPORT)

		Your College	North	Dakota	2015 (Cohort
ltem	Variable	Mean	Mean	Effect Size**	Mean	Effect Size**
Item 9: How much does this college emphasize each of the following?						
1 = Very little, 2 = Some, 3 = Quite a bit, 4 = Very much						
9b. Providing the support you need to help you succeed at this college [SUPPORT]	ENVSUPRT	3.05	3.02		3.04	
9c. Encouraging contact among students from different economic, social, and racial or ethnic backgrounds [SUPPORT]	ENVDIVRS	2.47	2.42		2.61	
9d. Helping you cope with your non-academic responsibilities (work, family, etc.) [SUPPORT]	ENVNACAD	2.09	2.03		2.03	
9e. Providing the support you need to thrive socially [SUPPORT]	ENVSOCAL	2.27	2.20		2.24	
9f. Providing the financial support you need to afford your education [SUPPORT]	FINSUPP	2.26	2.51	-0.26**	2.59	-0.31**
Item 13.1: How often do you use the following services at this college?						
1 = Rarely/Never, 2 = Sometimes, 3 = Often (Don't know/N.A. category not inclu	ded in means cal	culations)				
13.1a. Academic advising/planning [SUPPORT]	USEACAD	1.83	1.81		1.83	
13.1b. Career counseling [SUPPORT]	USECACOU	1.44	1.39		1.45	

^{*} The comparison group and cohort columns on this page EXCLUDE your college.

^{**} T-test: 2-tailed

Comparison Group: North Dakota University System in the 2015 Cohort*

[Weighted] Support for Learners (SUPPORT)

			Your College		North Dakota		2015 Cohort	
Item	Variable	Responses	Count	Percent	Count	Percent	Count	Percent
Item 9: How much does this college emphasi	ze each of the f	following?						
9b. Providing the support you need to help you succeed at this college [SUPPORT]	ENVSUPRT	Very little	9	3.3	39	2.8	20,299	4.7
		Some	46	16.6	309	22.2	91,053	21.0
		Quite a bit	143	52.0	634	45.5	172,642	39.8
		Very much	77	28.1	412	29.5	149,667	34.5
		Total	275	100.0	1,394	100.0	433,662	100.0
9c. Encouraging contact among students from different economic, social, and racial or ethnic backgrounds [SUPPORT]	ENVDIVRS	Very little	58	21.3	260	18.6	70,805	16.4
		Some	82	30.1	503	36.0	130,060	30.1
		Quite a bit	79	29.3	426	30.5	128,472	29.7
		Very much	52	19.3	209	15.0	102,985	23.8
		Total	271	100.0	1,399	100.0	432,322	100.0
9d. Helping you cope with your non-academic responsibilities (work, family,	ENVNACAD	Very little	92	33.4	478	34.2	161,952	37.4
etc.) [SUPPORT]		Some	92	33.5	518	37.0	143,608	33.2
		Quite a bit	66	23.8	284	20.3	78,808	18.2
		Very much	25	9.2	119	8.5	48,091	11.1
		Total	275	100.0	1,398	100.0	432,459	100.0
9e. Providing the support you need to thrive socially [SUPPORT]	ENVSOCAL	Very little	71	26.0	336	24.2	110,105	25.6
		Some	93	34.0	566	40.7	162,148	37.7
		Quite a bit	73	26.4	366	26.3	102,271	23.8
		Very much	37	13.5	123	8.9	56,010	13.0
		Total	275	100.0	1,391	100.0	430,534	100.0
9f. Providing the financial support you need to afford your education [SUPPORT]	FINSUPP	Very little	77	28.1	227	16.2	88,951	20.6
		Some	80	29.0	478	34.3	111,821	25.9
		Quite a bit	86	31.4	438	31.4	115,809	26.8
		Very much	32	11.5	253	18.1	114,916	26.6
		Total	275	100.0	1,396	100.0	431,497	100.0
Item 13.1: How often do you use the following	services at this	s college?						
13.1a. Academic advising/planning [SUPPORT]	USEACAD	Don't know/N.A.	50	18.9	81	5.9	30,072	7.0
		Rarely/Never	63	24.0	445	32.2	135,629	31.8
		Sometimes	123	46.7	652	47.2	192,071	45.0
		Often	27	10.3	203	14.7	68,952	16.2
		Total	262	100.0	1,381	100.0	426,724	100.0
13.1b. Career counseling [SUPPORT]	USECACOU	Don't know/N.A.	77	29.3	289	21.0	85,133	20.0
		Rarely/Never	111	42.1	738	53.5	213,850	50.3
		Sometimes	69	26.1	284	20.6	97,841	23.0
		Often	7	2.5	69	5.0	28,073	6.6
		Total	263	100.0	1,379	100.0	424,898	100.0

^{*} The comparison group and cohort columns on this page EXCLUDE your college.

Colleges in the Comparison Group

Comparison Group: North Dakota University System in the 2015 Cohort

Institution		
Bismarck State College		
Dakota College at Bottineau		
North Dakota State College of Science		
Williston State College		